

ARCH Financial Report

Fiscal Year 2021

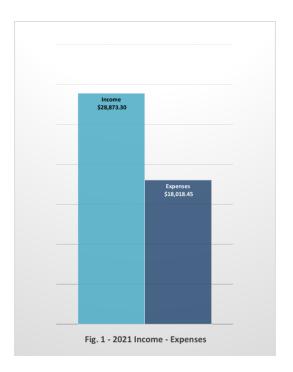
ARC	H Financial Report		2021
Rev	enue		
1	Donations and Grants		21,699.67
2	Program Service Revenue		
3	Membership Fees		5,431.77
4	Interest and Dividends		22.74
5	Special Fundraising Events & Activities		-
6	Other Revenue		1,719.12
7	Total Revenue	\$	28,873.30
Ехр	enses		
11	Salary		620.58
12	Payroll Taxes/Benefits		164.94
13	Professional fees/Ind Contractors		-
14	Occupancy, Rent, Utilities, Insurance		10,318.41
15	Printing & Pub, Office Supplies, IT, Postage		3,112.52
16	Other Expenses		3,802.00
17	Total Expenses	\$	18,018.45
Net income (or net loss)		\$	10,854.85
Asse	ets		
1	Cash, savings, investments		156,578.22
2	Real Estate less depreciaiton		-
3	Other property and equipment less any depreciation		-
4	Pledges, grants, accounts receivable		-
5	Other assets		-
6	Total Assets	\$	156,578.22
Liab	ilities		
7	Accounts payable		-
8	Loans, grants payable		
9	Other liabilities		
10	Total Liabilities	\$	
Fund balance/Net worth		\$	156,578.22
Amount of fund balance that are donor restricted funds		\$	-
Fund Balance/net worth at prior year end		\$	145,723.37
Change in Fund Balance			10,854.85





ARCH Financial Report

Fiscal Year 2021



Accounts	Beginning of Year 2021	End of Year 2021	Increase/ Decrease
Cash - non interest bearing	31,822.15	42,654.26	
Savings and cash investments	113,901.22	113,923.96	
Total	\$ 145,723.37	\$ 156,578.22	\$ 10.854.85





ARCH Financial Report

Fiscal Year 2021

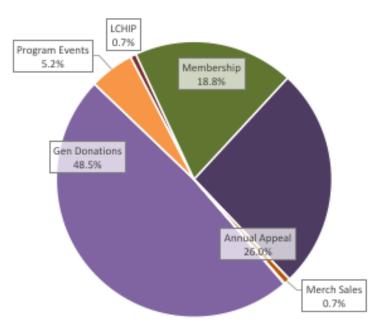


Fig. 2 - FY 2021 Income \$28,873.30

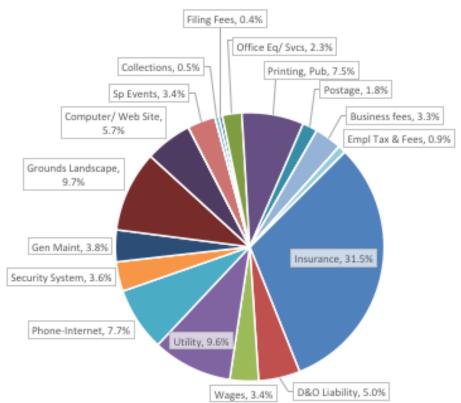


Fig. 3 - FY 2021 Expenses \$18,018.45

